
Financial Report for the Inland Waterways Trust Fund

Inland Waterways Users Board Meeting No. 98

Mr. Mark R. Pointon
DFO and Executive Secretary
for USACE Headquarters
16 August 2022





FY 2022 Status of Inland Waterways Trust Fund

30 September 2022

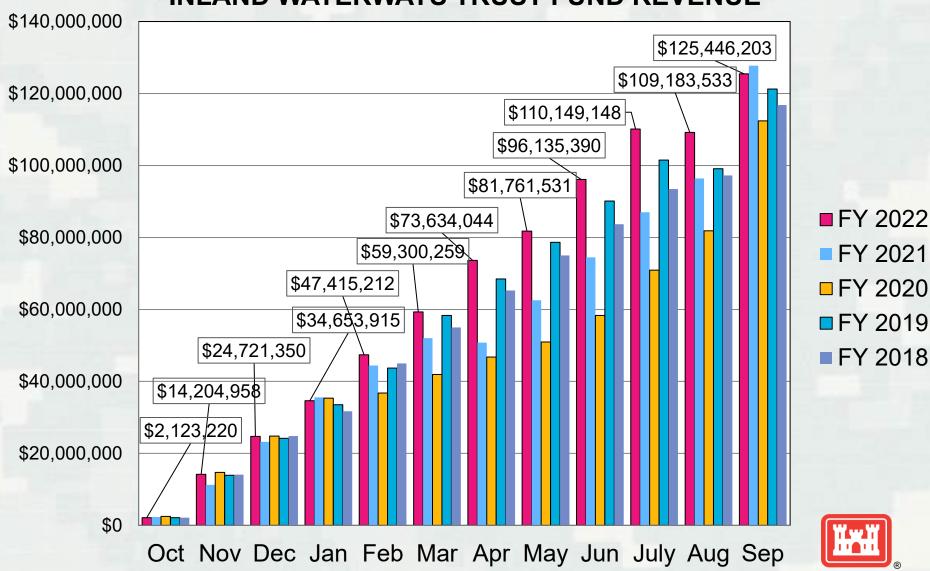
	U.S. Treasury	USACE	
Revenue Collected to Date			
FY 2022 Beginning Balance:	\$221,568,924	\$0	
FY 2022 Fuel Tax Revenue:	\$123,544,336	\$0	
FY 2022 Interest:	\$1,901,867	\$0	
Total Balance + Revenues	\$347,015,127	\$0	
USACE HQ IWTF (8861) to U.S. Treasury	\$000	\$0	
Transfers to Date			
U.S. Treasury to USACE HQ IWTF (8861)	\$146,549,812	\$0 \$0	
Estimated Existing USACE IWTF Budget Authority awaiting Obligation	\$000	TBD \$000	
Total Transfers	\$146,549,812	\$0	
FY 2022 Available Balance	\$200,465,315	\$200,465,315	

Source: IWTF statements from Dept. of Treasury, Bureau of Public Debt.

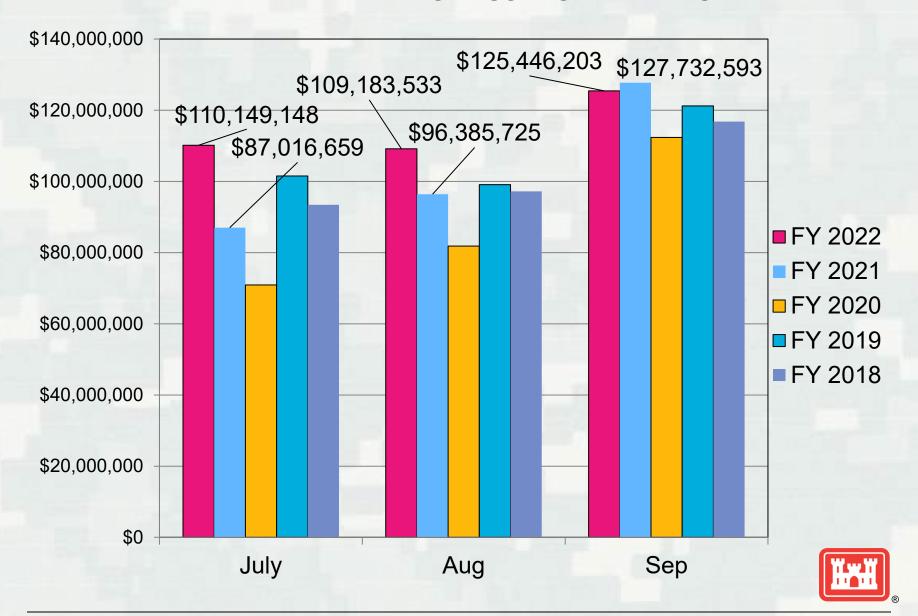
^{**}Amount includes adjustment made by Bureau of Fiscal Service to bring appropriated estimates to actual taxes received.



INLAND WATERWAYS TRUST FUND REVENUE



INLAND WATERWAYS TRUST FUND REVENUE



IWTF Projects - President's Budget/Work Plan and Total Allocation

Project	Funding Item	FY 2016	FY 2017	FY 2018	FY 2019	FY 2020	FY 2021	FY 2022
Olmsted	President's Bud	\$180,000,000	\$225,000,000	\$175,000,000	\$35,000,000	\$0	\$0	\$0
	Total allocation	\$268,000,000	² \$250,000,000	\$175,000.000	⁵ \$50,000,000	⁷ \$63,000,000	\$0	\$0
Lower Mon	President's Bud	\$52,000,000	\$0	\$0	\$0	\$111,000,000	\$0	\$0
	Total allocation	\$58,900,000	² \$82,010,000	³ \$98,000,000	⁶ \$89,000,000	\$111,000,000	\$0	\$0
Kentucky L&D	President's Bud	\$0	\$0	\$0	\$0	\$0	\$0	\$0
	Total allocation	¹\$45,700,000	² \$36,000,000	³ \$39,500,000	⁶ \$43,600,000	⁷ \$61,060,000	8\$110,100,000	\$0
Chick L&D	President's Bud	\$0	\$0	\$0	\$0	\$0	\$0	\$0
	Total allocation	¹\$29,600,000	²\$40,000,000	³ \$76,500,000	⁶ \$89,700,000	⁷ \$101,200,00 0	⁸ \$191,000,000	\$0
LaGrange	President's Bud	\$0	\$0	\$0	\$0	\$0	\$0	\$0
	Total allocation	\$0	\$0	^{3,4} \$10,099,998	⁶ \$57,500,000	\$0	\$0	\$0
Upper Ohio/	President's Bud					\$0	\$0	\$0
Montgomery	Total allocation					\$0	8\$22,000,000	⁹ \$12,800,000
Upper Miss/	President's Bud	\$0	\$0	\$0	\$0	\$0	\$0	\$0
NESP	Total allocation	\$0	\$0	^{3,4} \$10,099,998	⁶ \$57,500,000	\$0	\$0	⁹ \$39,279,000
MKARNS/	President's Bud	\$0	\$0	\$0	\$0	\$0	\$0	\$149,000,000
Three Rivers	Total allocation	\$0	\$0	^{3,4} \$10,099,998	⁶ \$57,500,000	\$0	\$0	\$149,000,000

See Footnotes below in Notes

Questions



Project/Activity Updates by PMs (Southwestern Division)

- MKARNS Three Rivers, AR
- MKARNS Channel Deepening
- GIWW Brazos River Floodgates and Colorado River Locks, TX



Project/Activity Updates by PMs (Mississippi Valley Division)

- NESP/Mississippi River L&D #25
- NESP/Illinois Waterway LaGrange Lock
- Illinois Waterway Consolidated Closure for 2023



Project Updates by PMs (Great Lakes and Ohio River Division)

- Chickamauga Lock and Dam
- Kentucky Lock Addition
- Monongahela River Locks 2, 3 and 4
- Upper Ohio River/Montgomery Lock and Emsworth Lock

